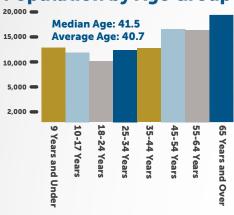
TOWN OF SHEBOYGAN, WISCONSIN PRIMARY RETAIL TRADE AREA RETAIL MARKET PROFILE 2016

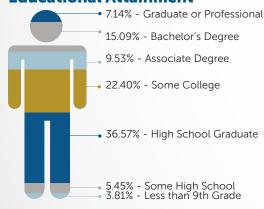
Population: 115,105



Population by Age Group



Educational Attainment



New Residential Units by 2018



Household Income



\$64,083
Median Household Income
\$53,260
Per Capita Income
\$26,806

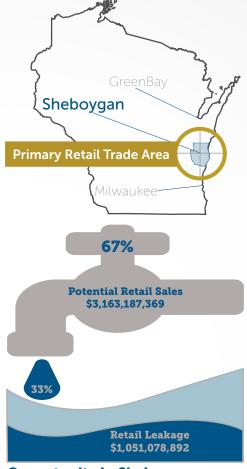


Race Distribution

White	88.97%
Black or African American	1.31%
American Indian/ Alaskan	0.44%
Asian	5.09%
Native Hawaiian/ Islander	0.03%
Other Race	2.28%
Two or More Races	1.89%
Hispanic or Latino (of any race)	6.32%

Sara Spicer Attraction Marketing Specialist

508 New York Avenue Room 209 Sheboygan, Wisconsin 53081 Cell — 920.946.9379 Spicer@SheboyganCountyEDC.com www.someplacebetter.org



Opportunity In Sheboygan

Clothing & Accessory Stores 94% Missed Totaling \$123,267,931

Sporting Goods Services 68% Missed Totaling \$36,268,237

Food Service & Drinking Places 58% Missed Totaling \$194,422,368

Wisconsin 42 Area Retail



